គ្រឹះស្ថានមីក្រូហិរញ្ញវត្ថុ



LOLC (Cambodia) Plc.

The Second Quarterly Report

June 30, 2019

Content

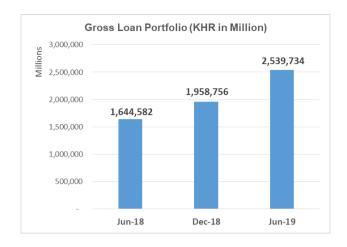
Finar	ncial Highlight	2
Grap	hs of Summary Financial Highlight	3
Com	position of the Board of Directors	4
Chair	rman Statement	5
CEO	Statement	6
Secti	ion 1: General Information of Issuer	7
A.	IDENTITY OF ISSUER	7
B.	Business Operation	7
C.	MILESTONES DURING THE QUARTER OF LOLC CAMBODIA	7
Secti	ion 2: Achievement of Business Operations	8
A.	RESULT OF BUSINESS OPERATIONS	8
В.	INCOME STRUCTURE	8
Secti	ion 3: Financial Statement Reviewed by Independent Auditors	9
Secti	ion 4: Management's Discussion and Analysis	10
A.	OPERATIONAL OVERVIEW	10
B.	Key Factors that Affect Profitability	12
C.	SIGNIFICANT CHANGES IN SALES AND REVENUE	12
D.	IMPACT OF CURRENCY EXCHANGE, INTEREST RATE AND COMMODITY PRICE	12
E.	IMPACT OF INFLATION	12
F.	ECONOMY, FISCAL AND MONETARY POLICIES OF THE GOVERNMENT	12
Secti	ion 5: Other Necessary Information to Protect Investors (If Any)	13
Sian	ature of Directors	14

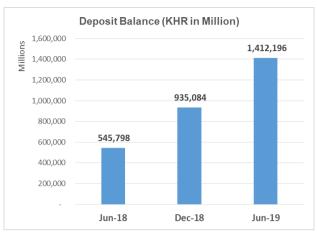
Financial Highlight

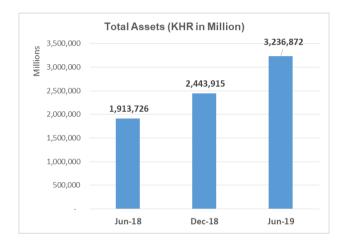
Financial Situation	Q2-2019	2018
Total Assets (KHR in Million)	3,236,872	2,443,915
Total Liabilities (KHR in Million)	2,838,348	2,126,156
Total Equities (KHR in Million)	398,524	317,759
Financial Results	Q2-2019	Q2-2018
Interest Income (KHR in Million)	113,870	80,085
Profit/(Loss) before Tax (KHR in Million)	34,518	33,464
Net Profit/(Loss) During the Quarter (KHR in Million)	25,768	28,168

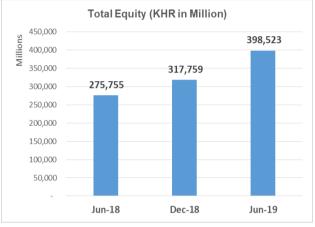
Financial Ratio (For Banking and Financial Institutions)	Q2-2019	2018
Solvency Ratio	15.67%	15.63%
Debt to Equity Ratio	7.12	6.69
Liquidity Ratio	274.67%	234.00%
Non-Performing Loan Ratio	0.92%	0.96%
Deposit to Gross Loan Portfolio Ratio	55.60%	47.74%
	Q2-2019	Q2-2018
Return on Assets	0.91%	1.65%
Return on Equity	7.19%	10.94%
Interest Coverage Ratio	161.10%	237.39%
Profit per Share (in case listed as stock)	N/A	N/A
Dividend per Share (In case listed as stock)	N/A	N/A
Other Key Financial Ratio (If any)	N/A	N/A

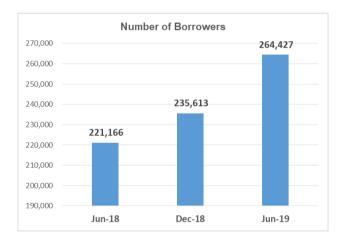
Graphs of Summary Financial Highlight

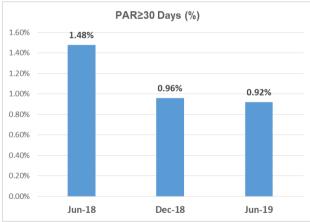












Composition of the Board of Directors



Mr. Brindley de Zylva Chairman



Mr. Conrad Dias
Director



Mr. Indrajith Wijesiriwardana Independent Director



Dulip Rasika Samaraweera Director



Mr. Michael Moormann
Independent Director

Chairman Statement

I take pleasure in presenting LOLC Cambodia's performance for Q2 2019 in keeping with the requirements of the Securities and Exchange Commission of Cambodia (SECC). As the second Microfinance Deposit Taking Institution (MDI) in the country to issue a corporate bond (KHR 80 billion - equivalent to USD 20 million), LOLC Cambodia is committed to offer new financial products while promoting the use of Khmer Riel currency.

As of Q2 2019, LOLC Cambodia continued to maintain its outstanding financial performance and social results. With effective strategic policies and internal controls, LOLC Cambodia has increased its loan portfolio to USD 625 million, an increase of 28% compared to end of 2018. PAR≥30 days maintained at 0.92% which was lower than industry average. With fast and quality growth, LOLC Cambodia has consolidated its position as the country's 4th largest MDI in terms of gross loan portfolio (GLP) and deposit balance and the 3rd largest MDI in terms of number of borrowers, while ROA was the highest among the top 7 MDIs and ROE ranked 2nd both in 2017 and 2018.

We can see 2019 as the year of potential growth and the great opportunity for us to expand our business and outreach with products designed to cater for the fast growing middle income sector. Growth in Medium Business Enterprises has seen a demand for more sophisticated products. With Technical Support from the LOLC Group, the Company will keep modifying existing products and services to fit client needs. Further, LOLC Cambodia will keep strengthening its customer service and continue to develop new and diversified products to meet market needs, including planned savings account, children savings accounts and bill payment services. We will also look forward to 2019 as the year for Digital Financial Services (DFS), which will improve customer service and increase efficiency with the use of DFS.

I take this opportunity to thank my colleagues on the Board for their leadership and strategic insights that has been instrumental in LOLC Cambodia's ability to deliver growth and consistent financial results. I also wish to applaud the CEO, Deputy CEO/CFO, Senior Management and all employees for supporting the company's success with their hard work and commitment.

To the Governor of the National Bank of Cambodia and the Director General of the Securities and Exchange Commission of Cambodia, a big thank you for all the support and advice.

In conclusion, I wish to thank the shareholders, depositors, investors and all other stakeholders of LOLC Cambodia for the trust and confidence placed in the company and look forward to your continued support.

Phnom Penh, 29 November 2019
Signature, Stamp and Name of Chairman

CEO Statement

LOLC maintained quality growth as of end of Q2 2019, increasing its loan portfolio to USD 625 million, a growth of 28% compared to end of 2018. Portfolio at risk was only 0.92% which was lower than industry average. The number of borrowers increased by 12% to 264,427. LOLC's assets reached to more than USD 804 million as of June 2019. Deposit balance reached an impressive of more than USD 347 million, an increase of 49% compared to 2018, while number of depositors increased to 266,835 with an increase of 48%. The fast growth of portfolio and deposit balance indicates that LOLC is a trustworthy microfinance institution offering excellent customer service, guaranteeing client protection and providing competitive and innovative deposit and loan products. LOLC has expanded its operating network to 78 branch offices in the nationwide with more than 2,600 personnel to provide our best financial services to our customers.

LOLC will focus 2019 on technology-oriented delivery channels which will improve customer services and increase efficiency such as tablet, ATM, mobile banking application and third-party connection.

LOLC plans to pilot test its iPay mobile banking application which allow our customers to view their banking accounts, do transactions (balance enquiry, mini-statement, transfer, payments, phone top up, open FD, standing order, deposit calculator, loan calculator, view office location, news, etc.) from their mobile.

LOLC plans to issue ATM Card, which allows clients to use its ATM card across the ATM shared switch members (Cambodia Share Switch - CSS).

LOLC will deploy the tablet banking which will enable our officers to operate their tasks (loan origination, loan late collection, open savings account) from the tablet devices, which improve the productivity, efficiency and effectiveness.

In short, we will try to make the most out of the opportunities that our current successes open for us. And, we are confident that LOLC is well positioned to bring further value to its customers, investors and shareholders.

Finally, I would like to express my sincere thanks to all of LOLC's management, staff, clients, investors and business partners for supporting LOLC to be a part of its achievements both for the previous years and in anticipation of happy and prosperous coming years.

LOLC (CAMBODIA) PIC.

NGDOM OF CAMMIT. Sok Voeun

Phnom Penh, 99 November 3019

Signature, Stamp and Name

Chief Executive Officer

Section 1: General Information of Issuer

A. Identity of Issuer

- Name of Company in Khmer: អិលអូអិលស៊ី (ខេមបុខា) ភីអិលស៊ី in English: LOLC (Cambodia) Plc.
- Code: KH2000081953 (FX-Indexed Bond) and KH2000082951 (Plain Bond)
- Address: #666B, Street 271, Sangkat Boeng Tumpun 2, Khan Mean Chey, Phnom Penh
- Telephone: (855) 23 991 991, Fax: (855) 23 220 642
- Website: www.lolc.com.kh, Email: info@lolc.com.kh
- Registration Number: 00012829 dated 28th September 2015
- License Number: M.F 04 issued by the National Bank of Cambodia dated 11th September 2018.
- Authorization and registered documents number: 084/19 គ.ម.ក/ស.ស.រ.dated 22nd April 2019.
- Representative: Mr. Sok Voeun

B. Business Operation

LOLC (Cambodia) Plc. is one of the largest microfinance deposit taking institutions in Cambodia, regulated by the National Bank of Cambodia and has been operating for more than 25 years. LOLC has been providing diversified financial products and services to customers such as loan, deposit, finance lease and local fund transfer throughout its network of 78 branches in the nationwide. As of June 2019, LOLC's deposit balance reached to more than USD 347 million with 266 thousand depositors. Total loan portfolio increased to more than USD 625 million with a total of more than 264 thousand loan customers.

C. Milestones During the Quarter of LOLC Cambodia

LOLC has been developing its iPay mobile banking application which allow our customers to view their banking accounts, do transactions (balance enquiry, mini-statement, transfer, payments, phone top up, open FD, standing order, deposit calculator, loan calculator, view office location, news, etc.) from their mobile. LOLC will launch its iPay mobile banking to all customers in Q4 2019.

Moreover, LOLC has been developing its core system to connect with Cambodia Share Switch (CSS), which allows customers to use ATM cards across the ATM shared switch members.

In addition, LOLC is in the process of developing the tablet banking system which will enable our officers to operate their tasks (loan origination, loan late collection, open savings account) from the tablet devices, which improve the productivity, efficiency and effectiveness.

Section 2: Achievement of Business Operations

A. Result of Business Operations

Key Achievement	Plan	Actual Achievement		
Loan				
Loan customers	258,695	264,427		
Gross loan portfolio (KHR million)	2,752,030	2,828,606		
Deposit				
Deposit customers	200,918	266,835		
Savings balance (KHR million)	1,508,563	1,620,879		
Others				
Number of offices	79	78		
Number staff	2,620	2,641		

B. Income Structure

		Q2-2019 Q2-20		Q2-2019		8	
No.	Source of Income	Amount (KHR million)	%	Amount (KHR million)	%		
1	Interest Income	113,870	86.99%	80,085	90.12%		
2	Other Income	17,026	13.01%	8,781	9.88%		
	Total Income	130,896	100%	88,866	100%		

Section 3: Financial Statement Reviewed by Independent Auditors

Please refer to the Annex for detail information.

Section 4: Management's Discussion and Analysis

The following discussion and analysis is the discussion of LOLC management team on the operational results and financial situation based on Financial Statement as of 30th June 2019, which is reviewed by Independent Auditors. LOLC's Financial Statement is prepared in accordance with Cambodian International Financial Reporting Standards (CIFRS) and following the guidelines of the National Bank of Cambodia. The management team discussed and analysed only the key components of the Financial Statement and key factors that affect LOLC's profitability.

A. Operational Overview

1. Income Analysis

LOLC has two major types of income, i.e. interest income and other income.

- Interest Income includes fees from loan, net interest income from loans to customers and deposits at banks, which are recognized monthly.
- Other Income includes income from penalty, income from write-off collection, profit from exchange rate, other fees, etc.

2. Income Analysis by Categories

		Q2-2019		Q2-2018	
No.	Source of Income	Amount (KHR million)	%	Amount (KHR million)	%
1	Interest Income	113,870	86.99%	80,085	90.12%
2	Other Income	17,026	13.01%	8,781	9.88%
	Total Income	130,896	100%	88,866	100%

Interest income is the largest and most significant for LOLC, which is 86.99% of total income.

3. Gross Margin Analysis

LOLC prepares its income statement in the format which do not show gross profit margin. However, this report format allows us to discuss and analyse operating profit, which resulted from total income less operating expense. Operating expense will be discussed and analysed in point 4. Analysis on Profit/Loss before Tax.

4. Analysis on Profit/Loss before Tax

Summary Income Statement (KHR in Million)	Q1 2019	Q2 2019	Variance (KHR in Million)	Variance (%)
Interest Income	98,039	113,870	15,831	16.15%
Interest Expense	(35,461)	(56,493)	(21,032)	59.31%
Net Interest Income	62,578	57,377	(5,201)	-8.31%
Other Income	15,803	17,026	1,223	7.74%
Personnel Expense	(21,334)	(23,971)	(2,637)	12.36%
Depreciation on Tangible and Intangible Assets	(2,340)	(2,533)	(193)	8.25%
Administrative Expense and Other Expense	(8,325)	(8,749)	(424)	5.09%
Profit from Operations	46,382	39,150	(7,232)	-15.59%
Provision on Financial Instruments	(4,895)	(4,632)	263	-5.37%
Profit before Tax	41,486	34,518	(6,968)	-16.80%

In Q2 2019, LOLC's profit before tax was KHR 34,518 million while it was KHR 41,486 million in Q1 2019, which decreased KHR 6,968 million, equivalent to 16.80%. This decrement is due to the decrease of net interest income with the amount of KHR 5,201 million, equivalent to 8.31%.

5. Analysis on Profit/Loss During the Quarter

Summary Profit (KHR in Million)	Q1-2019	Q2-2019	Variance (KHR in Million)	Variance (%)
Profit before Tax	41,486	34,518	(6,968)	-27.04%
Income Tax Expense	(8,130)	(8,750)	(620)	-2.41%
Profit after Tax	33,356	25,768	(7,588)	-29.45%

In Q2 2019, LOLC's net profit was KHR 25,768 million, decreased by 29.45% (from KHR 33,356 million in Q1 2019). This decrement is mainly due to the increase in interest expense by 59.31% (from KHR 35,461 million in Q1 2019).

6. Analysis of Factors and Trends Affecting Financial Situation and Results

As of 30th June 2019, management acknowledged that LOLC did not have any significant factors and trends that would affect LOLC's financial situation and results.

B. Key Factors that Affect Profitability

1. Analysis on Demand and Supply

LOLC is one of the largest financial institutions in Cambodia which always focuses on quality of service to make it convenient for customers in using LOLC's products and services. LOLC has received strong support from loan customers, finance lease customers and depositors, which make us grow rapidly during the last few years.

2. Analysis on Fluctuation of Raw Material Price

As of 30th June 2019, management acknowledged that LOLC did not have any unusual elements.

3. Tax Analysis

LOLC is under the governance of Commercial Law on Taxation, so LOLC has obligation to pay taxes according to the applicable laws and regulations. LOLC has obligation to pay value added tax in accordance to real regime and large tax payer enterprise as determined by the General Department of Taxation.

4. Analysis on Unusual and Extraordinary Elements

As of 30th June 2019, management acknowledged that LOLC did not have any unusual or extraordinary elements.

C. Significant Changes in Sales and Revenue

As of 30th June 2019, management acknowledged that LOLC did not have any significant changes in sales or revenue.

D. Impact of Currency Exchange, Interest Rate and Commodity Price

LOLC maintains its accounting record using KHR as functional currency. Transactions in USD and THB are translated into KHR at the exchange rate ruling at the dates of the transactions. Monetary assets and liabilities denominated in currencies other than KHR at the reporting date are translated into KHR at the rates of exchange ruling at that date. Exchange differences arising on translation are recognized in the income statement.

E. Impact of Inflation

LOLC does not adjust interest rate based on inflation. Instead, LOLC adjusts the interest rate based on real competitive situation in the market, while maintaining excellent financial sustainability.

F. Economy, Fiscal and Monetary Policies of the Government

As of 30th June 2019, management acknowledged that LOLC was not adversely affected by the Economy, fiscal and monetary policies of the government.

Section 5: Other Necessary Information to Protect Investors (If Any)

Signature of Directors

(Signed by Chairman of the Board of Directors or at least two Directors)

Date: 29 November 2019

Having seen and approved

รัริธริธย์ (ปีร Ideas for Growth

 $\#\,666B\mid Street\,271\mid Phum\,Kbal\,Tumnub\,Muoy\mid Sangkat\,Boeng\,Tumpun\,2\mid Khan\,Mean\,Chey\mid Phnom\,Penh\mid Cambodia\\ P\,(+855)\,23\,991\,991\mid info@lolc.com.kh\mid Facebook:\,facebook.com/lolccambodia$

Website # www.lolc.com.kh

